





How to Create a Meme Coin on Ethereum

The cryptocurrency world has seen a meteoric rise in meme coins like Dogecoin and Shiba Inu, capturing the imagination of millions. These tokens, often born out of internet jokes or trends, have become serious community-driven projects. <u>Creating your meme coin on</u> <u>Ethereum</u> can be a fun and rewarding journey, and this guide will walk you through every step.



Understanding Meme Coins

Meme coins are digital currencies that gain value and popularity through internet culture and social media virality. Unlike traditional cryptocurrencies like Bitcoin, meme coins are less about technical innovation and more about community engagement and entertainment. Their success depends on relatability, humor, and the ability to go viral.

For many creators, <u>launching a meme coin</u> is a way to experiment with blockchain technology while building a niche community. Understanding this balance of humor and utility is the key to success.



Understanding Meme Coins

Meme coins are digital currencies that gain value and popularity through internet culture and social media virality. Unlike traditional cryptocurrencies like Bitcoin, meme coins are less about technical innovation and more about community engagement and entertainment. Their success depends on relatability, humor, and the ability to go viral.

For many creators, <u>launching a meme coin</u> is a way to experiment with blockchain technology while building a niche community. Understanding this balance of humor and utility is the key to success.



Define Your Vision

Before diving into the technical aspects, define the purpose and identity of your meme coin. Start by selecting a catchy name and a unique symbol that aligns with your theme. Whether you want to create a playful coin inspired by a trending meme or a token with a deeper purpose, clarity of vision will guide every decision.

Consider what your target audience could find interesting. Is your coin meant to be purely for fun, or does it have a specific goal, like supporting a cause or rewarding community participation? Defining these elements will shape the narrative around your coin.



Preparation is Key

To <u>create a meme coin</u> on Ethereum, you need some foundational tools and knowledge. Setting up an Ethereum wallet like MetaMask is essential for managing transactions and interacting with the Ethereum blockchain. You'll also need a basic understanding of Ethereum's token standard, ERC20, which ensures your coin will work seamlessly with wallets and exchanges.


If you're new to blockchain development, consider using tools like Remix IDE, which simplifies the process of writing and testing smart contracts. Alternatively, you can collaborate with a blockchain development team to handle the technical work while you focus on branding and marketing.



Building the Smart Contract

The core of your meme coin lies in its smart contract. This is a program on the Ethereum blockchain that defines how your coin operates, including its total supply, distribution rules, and functionalities like transfers.

Using the ERC20 standard ensures your token is compatible with Ethereum wallets and exchanges, making it easier to trade and use. You can also add custom features, such as reward systems for holders or burning mechanisms to reduce the token supply over time. These unique touches can help your coin stand out in a crowded market.



Testing Your Meme Coin

Before launching your coin, testing is essential to avoid costly mistakes by the help of <u>meme coin development companies</u>. Ethereum testnets like Ropsten or Sepolia allow you to deploy and experiment with your coin without spending real Ether. Simulate various scenarios, such as token transfers and approvals, to ensure everything functions correctly.

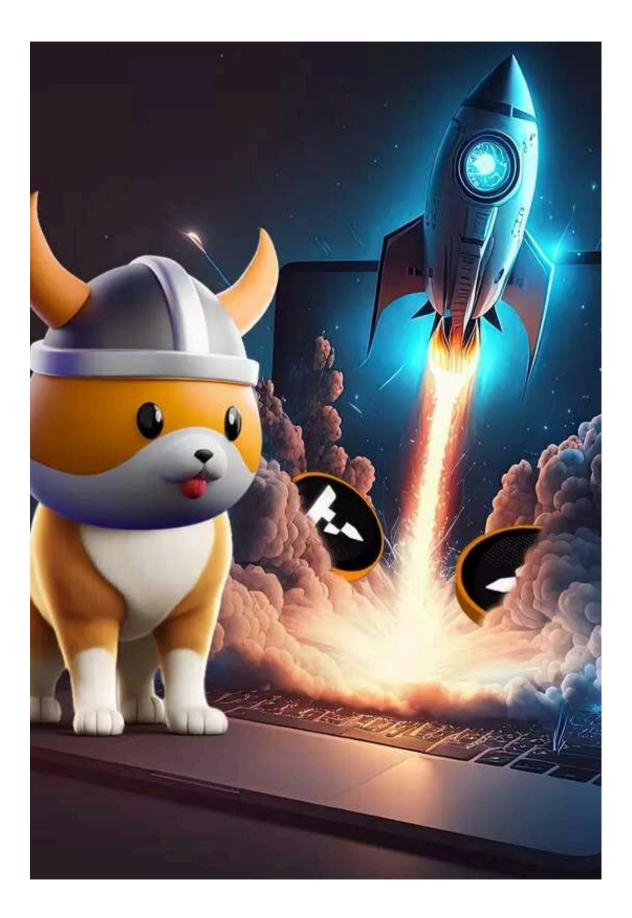
To further safeguard your project, consider hiring a professional auditor to review your smart contract for security vulnerabilities. An error-free launch builds trust and confidence among your potential users.



Launching Your Meme Coin

Once testing is complete, you're ready to deploy your meme coin on the Ethereum mainnet. This step makes your coin live and accessible to users worldwide. Deploying a smart contract on the mainnet requires Ether to cover gas fees, so ensure your wallet is funded.

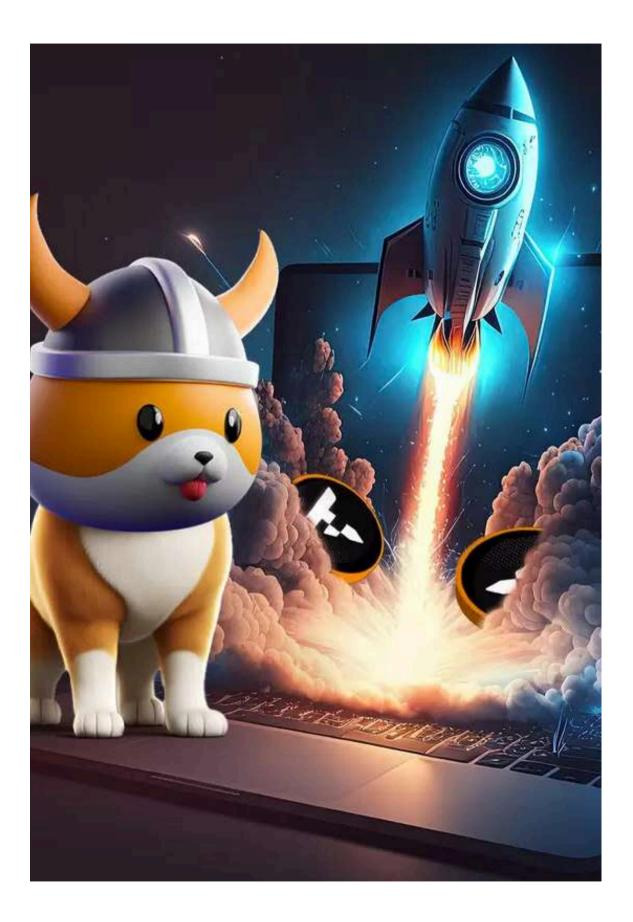
After development, you audit your smart contract on sites such as etherscan to confirm that it is the latest version. Verification provides legitimacy so that people can see your coin's codes to keep you honest. Last but not least, ensure that they are distributed properly, to either share among the users or to sell them or as incentives to create a proper community.



Promoting and Listing Your Coin

To make your meme coin more available for everyone, launch it in decentralised exchanges (DEX) such as Uniswap. On these platforms, there are orders through which people can purchase or sell your coin without much strain. When your project starts growing, contact CEXs for your project to be listed to other people who might be interested in your project.


Emphasize on aspects such as the run with a view to promoting your proposed coin and only target persons willing to be members of the community. From advertising to forming relations with other projects, the sight is the driving factor of awareness to work to support.



Sustaining Long-Term Interest

Using meme coins as an example, all started with some hype and need constant revival to stay on topic. Inform your community frequently about something new about your coin, other related coins, or an event in the market. Introducing new features or a special utility can make users stay interested and attract new followers.

Finally and most essentially, grow your community through engagement of positive feedback as well as acknowledging achieved accomplishments. Any <u>type of meme coin</u> must have an active and dynamic community to support it to great heights.



Conclusion

Starting a meme coin on Ethereum requires creativity, programming skills and the ability to rally for a community. If managed correctly your coin will become the next big thing on the internet and evolve into something much greater.

KEY FEATURES

INCLUDE IN YOUR

BEP20 TOKEN DEVELOPMENT PROJECT



